Canon No. MIXR0024EA*C

FOR CANON DIGITAL RADIOGRAPHY SYSTEM

Infinix Celeve-i series / Infinix-i series
Model XIDF-3DP801

AND

ANGIO WORKSTATION

Model XIDF-AWS801

CANON MEDICAL SYSTEMS CORPORATION

© CANON MEDICAL SYSTEMS CORPORATION 2013-2018

ALL RIGHTS RESERVED

Trademarks

Infinix Celeve is a trademark of Canon Medical Systems Corporation.

This document may include trademarks or registered trademarks of other companies.

Note that the ™ mark and the ® mark are not used in this manual.

IMPORTANT!

- (1) No part of this document may be copied or reprinted, in whole or in part, without written permission.
- (2) The contents of this document are subject to change without prior notice and without our legal obligation.

*

1. CONFORMANCE STATEMENT OVERVIEW

Table 1-1 provides an overview of the network services supported by XIDF-3DP801, XIDF-AWS801 and XIDF-AWS801/S1. This corresponds since software version V5.30.

Table 1-1
NETWORK SERVICES

SOP Classes	User of Service (SCU)	Provider of Service (SCP)		
Transfer				
CT Image Storage	No	Yes*1		
Enhanced CT Image Storage	No	Yes*1		
MR Image Storage	No	Yes*2		

*1: Option (XIDF-3DP802 and either XIDF-3DP803 or XIDF-3DP804)

*2: Option (Both XIDF-3DP802 and XIDF-3DP804)

(XIDF-3DP802, XIDF-3DP803 and XIDF-3DP804): Option Model Name

i

2. TABLE OF CONTENTS

1.	CONFORMANCE STATEMENT OVERVIEW	i
2.	TABLE OF CONTENTS	a
3.	INTRODUCTION	1
3.1	REVISION HISTORY	1
3.2	AUDIENCE	1
3.3	REMARKS	1
3.4	DEFINITIONS, TERMS AND ABBREVIATIONS	2
3.5	REFERENCES	2
4.	NETWORKING	3
4.1	IMPLEMENTATION MODEL	
	.1.1 Application Data Flow	3
4.2		
4.	.2.1 Verification SCP AE Specification	5
4.	.2.2 Storage SCP AE Specification	
4.3	NETWORK INTERFACES	
	3.2 Additional Protocols	
4.4		
	.4.1 AE Title/Presentation Address Mapping	
5.	MEDIA INTERCHANGE	14
6.	SUPPORT OF CHARACTER SETS	15
7.	SECURTIY	16
<i>i</i> .	SECORITI	10
8.	ANNEXES	17
8.1	IOD CONTENTS	
	.1.1 Strage-SCP AE Element Use	
8.2	DATA DICTIONARY OF PRIVATE ATTRIBUTES	
8.3	CONTROLLED TERMINOLOGY AND TEMPLATES	_
8.4	GRAYSCALE IMAGE CONSISTENCY	
8.5	STANDARD EXTENDED/SPECIALIZED/PRIVATE SOP CLASSES	19
86	PRIVATE TRANSFER SYNTAXES	19

3. INTRODUCTION

3.1 REVISION HISTORY

REV.	Date of Issue	Author	Description
Α	October 1, 2013	TMSC	Add MR Image Storage in Storage SCP AE
С	January 4, 2018	Canon Medical Systems	Change of company name

3.2 AUDIENCE

This document is intended for hospital staff, health system integrators, software designers or implementers. It is assumed that the reader has a working understanding of DICOM.

3.3 REMARKS

DICOM, by itself, does not guarantee interoperability. However, the Conformance Statement facilitates a first-level validation for interoperability between different applications supporting the same DICOM functionality.

This Conformance Statement is not intended to replace validation with other DICOM equipment to ensure proper exchange of information intended.

The scope of this Conformance Statement is to facilitate communication with Canon Medical Systems and other vendors' Medical equipment. The Conformance Statement should be read and understood in conjunction with the DICOM Standard [DICOM]. However, by itself it is not guaranteed to ensure the desired interoperability and a successful interconnectivity.

The user should be aware of the following important issues:

- The comparison of different conformance statements is the first step towards assessing interconnectivity between Canon Medical Systems and non- Canon Medical Systems equipment.
- Test procedures should be defined to validate the desired level of connectivity.
- The DICOM standard will evolve to meet the users' future requirements. Canon Medical Systems is
 actively involved in developing the standard further and therefore reserves the right to make changes to
 its products or to discontinue its delivery.

3.4 DEFINITIONS, TERMS AND ABBREVIATIONS

Definitions, terms and abbreviations used in this document are defined within the different parts of the DICOM standard.

Abbreviations and terms are as follows:

AE Application Entity

AET Application Entity Title

ASCE Association Control Service Element

CD-R Compact Disk Recordable

DIMSE DICOM Message Service Element

DVD A trademark of the DVD forum that is not an abbreviation

DVD-R
 DVD Recordable
 FSC
 File-Set Creator
 FSU
 File-Set Updater
 FSR
 File-Set Reader
 IE
 Information Entity

IOD Information Object Definition

MPPS Modality Performed Procedure StepMSPS Modality Scheduled Procedure Step

MWM Modality Worklist Management

R Required Key AttributeO Optional Key AttributePDU Protocol Data Unit

SCU Service Class User (DICOM client)SCP Service Class Provider (DICOM server)

SOP Service-Object Pair
U Unique Key Attribute
UID Unique Identifier

3.5 REFERENCES

[DICOM] Digital Imaging and Communications in Medicine (DICOM), NEMA PS 3.1-3.16, 2009

4. NETWORKING

4.1 IMPLEMENTATION MODEL

4.1.1 Application Data Flow

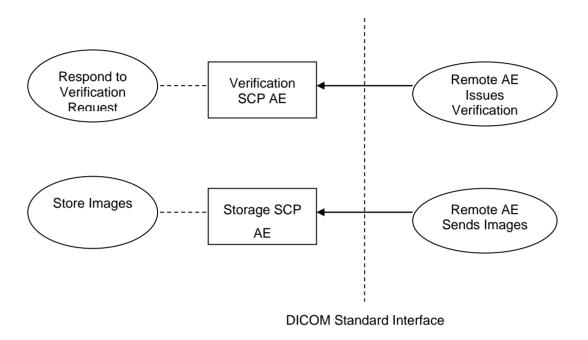


Figure 4.1-1
APPLICATION DATA FLOW DIAGRAM

- The Verification SCP AE responds successfully to C-ECHO requests. It is associated with the local real-world activity "Respond to Verification Request"
- The Storage SCP AE receives incoming images. It is associated with the local real-world activity "Store Images". "Store Images" stores the received images to the local application.

4.1.2 Functional Definition of AEs

4.1.2.1 Functional Definition of Verification SCP AE

The Verification SCP AE responds successfully to C-ECHO requests.

4.1.2.2 Functional Definition of Storage SCP AE

The Storage SCP AE waits for another application to connect at the presentation address configured for its AE Title. The Storage SCP AE will accept associations with Presentation Contexts for SOP Classes of the Storage Service Classes.

4.2 AE SPECIFICATIONS

4.2.1 Verification SCP AE Specification

4.2.1.1 SOP Classes

The Verification SCP AE provides Standard Conformance to the following SOP Classes:

Table 4.2-1 SOP CLASSES FOR THE VERIFICATION SCP AE

SOP Class Name	SOP Class UID	SCU	SCP
Verification	1.2.840.10008.1.1	No	Yes

4.2.1.2 Association Policies

4.2.1.2.1 General

The DICOM standard application context name for DICOM 3.0 is always proposed:

Table 4.2-2 DICOM APPLICATION CONTEXT FOR THE VERIFICATION SCP AE

4.2.1.2.2 Number of Associations

Table 4.2-3 NUMBER OF ASSOCIATIONS ACCEPTED FOR THE VERIFICATION SCP AE

Maximum number of simultaneous associations	Unlimited		

4.2.1.2.3 Asynchronous Nature

The Verification SCP AE does not support asynchronous communication (multiple outstanding transactions over a single association).

Table 4.2-4 ASYNCHRONOUS NATURE FOR THE VERIFICATION SCP AE

Maximum number of outstanding asynchronous transactions	1
---	---

4.2.1.2.4 Implementation Identifying Information

The implementation information for the Verification SCP AE is:

Table 4.2-5

DICOM IMPLEMENTATION CLASS AND VERSION FOR THE VERIFICATION SCP AE

Implementation Class UID	1.2.392.200036.9116.31.100.1
Implementation Version Name	TM_AWS_V1.00

4.2.1.3 Association Initiation Policy

The Verification SCP AE does not initiate associations.

4.2.1.4 Association Acceptance Policy

4.2.1.4.1 Activity – Respond to Verification Request

4.2.1.4.1.1 Description and Sequencing of Activities

When the Verification SCP AE accepts an association, it will respond to a verification request (C-ECHO).




Figure 4.2-1
SEQUENCING OF ACTIVITY – RESPOND TO VERIFICATION REQUEST

A possible sequence of interactions between the Verification SCP AE and an Image Server (e.g. a storage or archive device supporting the Verification SOP Classes as an SCU) is illustrated in the Figure above:

- 1. The Image Server opens an association with the Verification SCP AE.
- 2. The Image Server issues a verification request (C-ECHO) and the Verification SCP AE replies with a C-ECHO response (status success).
- 3. The Image Server closes the association with the Verification SCP AE.

The Verification SCP AE may reject association attempts as shown in the table below. The Result, Source and Reason/Diag columns represent the values returned in the appropriate fields of an ASSOCIATE-RJ PDU (see PS 3.8, Section 9.3.4). The contents of the Source column is abbreviated to save space and the meaning of the abbreviations are:

Table 4.2-6
ASSOCIATION REJECTION REASONS

Result	Source	Reason/Diag	Explanation
1 – rejected-permanent	DICOM UL service-user	3 – calling-AE-title- not-recognized	The association request contained an unrecognized calling AE Title. An association request with the same parameters will not succeed at a later time unless configuration changes are made. This rejection reason normally occurs when the association acceptor has not been configured to recognize the AE Title of the association initiator.
1 – rejected-permanent	DICOM UL service-provider (ASCE related function)	1 – no-reason-given	The association request could not be parsed. An association request with the same format will not succeed at a later time.

4.2.1.4.1.2 Accepted Presentation Contexts

The default behavior of the Verification SCP AE supports the Explicit VR Little Endian transfer syntaxes.

Table 4.2-7
PROPOSED PRESENTATION CONTEXTS FOR ACTIVITY RESPOND TO VERIFICATION REQUEST

Presentation Context Table					
Abstract Syntax Transfer Syntax			Ext.		
Name	UID	Name List UID List		Role	Neg.
\/arification	4 2 040 40000 4 4	Implicit VR Little Endian	1.2.840.10008.1.2	SCP	None
Verification	1.2.840.10008.1.1	Explicit VR Little Endian	1.2.840.10008.1.2.1	SCP	None

4.2.1.4.1.3 SOP Specific Conformance for Verification SOP Class

The Verification SCP AE provides standard conformance to the Verification Service Class as an SCP.

4.2.2 Storage SCP AE Specification

4.2.2.1 SOP Classes

The Storage SCP AE provides Standard Conformance to the following SOP Classes:

Table 4.2-8 SOP CLASSES FOR THE STORAGE SCU AE

SOP Class Name	SOP Class UID	SCU	SCP
Verification	1.2.840.10008.1.1	No	Yes
CT Image Storage	1.2.840.10008.5.1.4.1.1.2	No	Yes
Enhanced CT Image Storage	1.2.840.10008.5.1.4.1.1.2.1	No	Yes
MR Image Storage	1.2.840.10008.5.1.4.1.1.4	No	Yes

4.2.2.2 Association Policies

4.2.2.2.1 General

The DICOM standard application context name for DICOM 3.0 is always accepted:

Table 4.2-9 DICOM APPLICATION CONTEXT FOR THE STORAGE SCP AE

Application Context Name	1.2.840.10008.3.1.1.1
--------------------------	-----------------------

4.2.2.2.2 Number of Associations

The Storage SCP AE can support up to one Association at a time.

Table 4.2-10 NUMBER OF ASSOCIATIONS ACCEPTED FOR THE STORAGE SCP AE

Maximum number of simultaneous Associations	1

4.2.2.2.3 Asynchronous Nature

The Storage SCP AE does not support asynchronous communication (multiple outstanding transactions over a single Association).

Table 4.2-11 ASYNCHRONOUS NATURE FOR THE STORAGE SCP AE

Marchan and an of a fator Property of the con-	and the same of th
Maximum number of outstanding asynchronous tran	sactions 1

4.2.2.2.4 Implementation Identifying Information

The implementation information for the Storage SCP AE is:

Table 4.2-12 DICOM IMPLEMENTATION CLASS AND VERSION FOR THE STORAGE SCP AE

Implementation Class UID	1.2.392.200036.9116.31.100.1	
Implementation Version Name	TM_AWS_V1.00	

4.2.2.3 Association Initiation Policy

The Storage SCP AE does not initiate Associations.

4.2.2.4 Association Acceptance Policy

The Storage SCP AE accepts Associations only if they have valid Presentation Contexts. If none of the requested Presentation Contexts are accepted then the Association Request itself is rejected. It can be configured to only accept Associations with certain hosts (using TCP/IP address) and/or Application Entity Titles.




Figure 4.2-2
SEQUENCING OF ACTIVITY – STORE IMAGES TO THE LOCAL FILE SYSTEM

A possible sequence of interactions between the Storage SCP AE and a Storage SCU AE is illustrated in the Figure above:

- 1. The Storage SCU AE opens an Association with the Storage SCP AE.
- 2. The Storage SCU AE sends images to the Storage SCP AE using a Storage request (C-STORE) and the Storage SCP AE replies with a C-STORE response (status success).
- 3. The Storage SCU AE closes the Association with the Storage SCP AE.

The Storage SCP AE may reject Association attempts as shown in the Table below. The Result, Source and Reason/Diag columns represent the values returned in the corresponding fields of an ASSOCIATE-RJ PDU (see PS 3.8, Section 9.3.4). The following abbreviations are used in the Source column:

- 1 DICOM UL service-user
- 2 DICOM UL service-provider (ASCE related function)
- 3 DICOM UL service-provider (Presentation related function)

Table 4.2-13 ASSOCIATION REJECTION REASONS

Result	Source	Reason/Diag	Explanation
2 – rejected-transient	С	2 – local-limit-exceeded	The (configurable) maximum number of simultaneous Associations has been reached. An Association request with the same parameters may succeed at a later time.
2 – rejected-transient	С	1 – temporary-congestion	No Associations can be accepted at this time due to the real-time requirements of higher priority activities (e.g. during image acquisition no Associations will be accepted) or because insufficient resources are available (e.g. memory, processes, threads). An Association request with the same parameters may succeed at a later time.
1 – rejected-permanent	а	2 – application-context-name-not-supported	The Association request contained an unsupported Application Context Name. An association request with the same parameters will not succeed at a later time.
1 – rejected-permanent	а	7 – called-AE-title-not-recognized	The Association request contained an unrecognized Called AE Title. An Association request with the same parameters will not succeed at a later time unless configuration changes are made. This rejection reason normally occurs when the Association initiator is incorrectly configured and attempts to address the Association acceptor using the wrong AE Title.
1 – rejected-permanent	а	3 – calling-AE-title-not-recognized	The Association request contained an unrecognized Calling AE Title. An Association request with the same parameters will not succeed at a later time unless configuration changes are made. This rejection reason normally occurs when the Association acceptor has not been configured to recognize the AE Title of the Association initiator.
1 – rejected-permanent	b	1 – no-reason-given	The Association request could not be parsed. An Association request with the same format will not succeed at a later time.

4.2.2.4.1.1 Accepted Presentation Contexts

The default Behavior of the Storage SCP AE supports the Explicit VR Little Endian Transfer Syntaxes.

Any of the Presentation Contexts shown in the following table are acceptable to the Storage SCP AE.

Table 4.2-14
ACCEPTED PRESENTATION CONTEXTS BY THE STORAGE SCP AE

Presentation Context Table					
Abstract Syntax		Transfer Syntax			Ext.
Name UID		Name UID		1	Neg.
Verification	1 2 940 10009 1 1	Implicit VR Little Endian	1.2.840.10008.1.2	SCP	None
verilication	1.2.840.10008.1.1	Explicit VR Little Endian 1.2.840.10008.1.2.1		SCP	None
CT Imaga Starage	1.2.840.10008.5.1.	Implicit VR Little Endian	1.2.840.10008.1.2	SCP	None
CT Image Storage	4.1.1.2	Explicit VR Little Endian	1.2.840.10008.1.2.1	SCP	None
Enhanced CT	1.2.840.10008.5.1.	Implicit VR Little Endian	1.2.840.10008.1.2	SCP	None
Image Storage	4.1.1.2.1	Explicit VR Little Endian	1.2.840.10008.1.2.1	SCP	None
MD Imaga Starage	1.2.840.10008.5.1.	Implicit VR Little Endian	1.2.840.10008.1.2	SCP	None
MR Image Storage 4.1.1.4		Explicit VR Little Endian	1.2.840.10008.1.2.1	SCP	None

4.2.2.4.1.2 SOP Specific Conformance for Verification SOP Class

The Storage SCP AE provides standard conformance to the Verification SOP Class as an SCP.

4.2.2.4.1.3 SOP Specific Conformance for Storage SOP Classes

The associated Activity with the Storage service is the storage of medical image data received over the network on a designated hard disk. The Storage SCP AE will return a failure status if it is unable to store the images.

The Storage SCP AE is Level 0 conformant as a Storage SCP.

Table 4.2-15
THE STORAGE SCP AE C-STORE RESPONSE STATUS RETURN REASONS

THE GIGHT ALL GOIGHT REGIONAL GOING TO THE G			
Service Status	Further Meaning	Status Code	Reason
Success	Success	0000	The Composite SOP Instance was successfully received, verified, and stored in the system database.
Refused	Out of Resources	A700H	Indicates that there was not enough local resources.
Error	Data Set does not match SOP Class	A900H	Indicates that the Data Set does not encode a valid instance of the SOP Class specified.
	Cannot understand	C000H	Indicates that the Storage SCP AE cannot parse the Data Set into Elements.

4.3 NETWORK INTERFACES

4.3.1 Physical Network Interface

This Product supports a single network interface. One of the following physical network interfaces will be available depending on installed hardware options:

Table 4.3-1 SUPPORTED PHYSICAL NETWORK INTERFACES

Ethernet 1000baseT	
Ethernet 100baseT	
Ethernet 10baseT	

4.3.2 Additional Protocols

None.

4.4 CONFIGURATION

4.4.1 AE Title/Presentation Address Mapping

4.4.1.1 Local AE Titles

The local application uses the AE Title and TCP/IP Port configured via the Service/Installation Tool. The Field Service Engineer can configure the AE Title and the TCP Port via the Service/Installation Tool.

Table 4.4-1 AE TITLE CONFIGURATION TABLE

Application Entity	Default AE Title	Default TCP/IP Port	
Verification SCP	SDBMDICOM	0000	
Storage SCP	3DRMDICOM	9009	

4.4.1.2 Remote AE Title/Presentation Address Mapping

The AE Titles, host names and port numbers of remote applications are not configured.

4.4.2 Parameters

A large number of parameters related to acquisition and general operation can be configured using the Service/Installation Tool. The Table below only shows those configuration parameters relevant to DICOM communication. See the Product's Service Manual for details on general configuration capabilities.

Table 4.4-2

Table 4.4-2 CONFIGURATION PARAMETERS TABLE

Parameter	Configurable (Yes/No) [Range]	Default Value
General Parameters		
Maximum PDU Receive Size	No	32 KBytes
Time-out waiting for a acceptance or rejection response to an Association Request (Application Level Timeout)	No	300 sec
Time-out waiting for a response to an Association release request (Application Level Timeout)	No	300 sec
Time-out waiting for completion of a TCP/IP connect request (Low-level timeout)	No	300 sec
Time-out awaiting a Response to a DIMSE Request (Low-Level Timeout)	No	300 sec
Time-out for waiting for data between TCP/IP-packets (Low Level Timeout)	No	300 sec
Storage SCP parameters	•	•
Maximum number of simultaneously accepted Associations by the Storage SCP AE	No	1

5. MEDIA INTERCHANGE

Media interchange is not applicable to this product.

6. SUPPORT OF CHARACTER SETS

This product supports the following character sets:

• ISO-IR 6 (default) ISO 646

• ISO-IR 87 (Japanese) JIS X 0208 (Kanji)

• ISO-IR 159 (Japanese) JIS X 0212 (Supplementary Kanji)

Character sets ISO-IR 87 and ISO-IR 159 can be set to the tags listed in the Table below;

Table 6.1-1 Tag lists for ISO-IR 87/159

Attribute Name	Tag	VR
Patient's Name	(0010,0010)	PN

Note:

If the Storage SCP AE receives images that contain characters from unsupported character sets, it will respond with "Cannot understand" to the C-STORE request.

7. SECURTIY

This product does not support any specific security measures.

It is assumed that the product is used within a secured environment. It is assumed that a secured environment includes at a minimum:

- a. Firewall or router protections to ensure that only approved external hosts have network access to the product.
- b. Firewall or router protections to ensure that the product only has network access to approved external hosts and services.
- c. Any communication with external hosts and services outside the locally secured environment use appropriate secure network channels (e.g. such as a Virtual Private Network (VPN))

Other network security procedures such as automated intrusion detection may be appropriate in some environments. Additional security features may be established by the local security policy and are beyond the scope of this conformance statement.

8. ANNEXES

8.1 IOD CONTENTS

8.1.1 Strage-SCP AE Element Use

The following Elements of Composite SOP Instance received by the STORAGE-SCP AE are used in the local application.

Table 8.1-1
SUPPORTED COMPOSITE IMAGE SOP CLASSES FOR DISPLAY

CT Image Storage
Enhanced CT Image Storage
MR Image Storage

Table 8.1-2
SIGNIFICANT ELEMENTS IN RECEIVED COMPOSITE SOP INSTANCES

Module	Attribute Name	Tag ID	Туре	Significance
Patient	Patient's Name	(0010,0010)	Opt	This is displayed in the local application if exists.
	Patient ID	(0010,0020)	Mand	Must be provided.
	Patient's Birth Date	(0010,0030)	Opt	This is displayed in the local application if exists.
	Patient's Sex	(0010,0040)	Opt	This is displayed in the local application if exists.
Patient Study	Patient's Age	(0010,1010)	Opt	This is displayed in the local application if exists.
General	Study Instance UID	(0020,000D)	Mand	Must be provided.
Study	Study ID	(0020,0010)	Opt	This is displayed in the local application if exists.
	Study Date	(0020,0020)	Opt	This is displayed in the local application if exists.
General	Series Instance UID	(0020,000E)	Mand	Must be provided.
Series	Patient Position	(0018,5100)	Mand	Must be provided.
SOP Common	SOP Instance UID	(0008,0018)	Mand	Must be provided.
Image	Pixel Spacing	(0028,0030)	Mand	Must be provided.
Plane	Image Orientation (Patient)			Must be provided.
		(0020,0037)	Mand	All images should be same orientation for a set of 3D imaging.
	Image Position (Patient)	(0020,0032)	Mand	Must be provided.
Image Pixel	Rows	(0028,0010)	Mand	Must be provided.
	Columns	(0028,0011)	Mand	Must be provided.
	Bits Allocated	(0028,0100)	Mand	Must be provided. This should be 16.
	Bits Stored	(0028,0101)	Mand	Must be provided.

	High Bit	(0028,0102)	Mand	Must be provided.
	Pixel Representation	(0028,0103)	Mand	Must be provided.
	Pixel Data	(7FE0,0010)	Mand	Must be provided.
Multi-Frame	Number of Frames	(0028,0008)	Mand	Must be provided in Enhanced CT Image case.
Multi-Frame Functional Groups	Shared Functional Groups Sequence	(5200,9229)	Mand	Must be provided in Enhanced CT Image case.
	Per-frame Functional Groups Sequence	(5200,9230)	Mand	Must be provided in Enhanced CT Image case.
CT Image	Photometric Interpretation	(0028,0004)	Mand	Must be provided in Enhanced CT Image case.
CT Image	Rescale Intercept	(0028,1052)	Opt	This value is used if exists.
and MR Image	Rescale Slope	(0028,1053)	Opt	This value is used if exists.
Common CT Image	Volumetric Properties	(0008,9206)	Mand	Must be provided in Enhanced CT Image case.

8.2 DATA DICTIONARY OF PRIVATE ATTRIBUTES

Not applicable to this product.

8.3 CONTROLLED TERMINOLOGY AND TEMPLATES

Not applicable to this product.

8.4 GRAYSCALE IMAGE CONSISTENCY

Not applicable to this product.

8.5 STANDARD EXTENDED/SPECIALIZED/PRIVATE SOP CLASSES

Not applicable to this product.

8.6 PRIVATE TRANSFER SYNTAXES

Not applicable to this product.